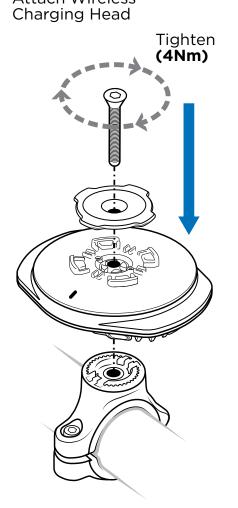
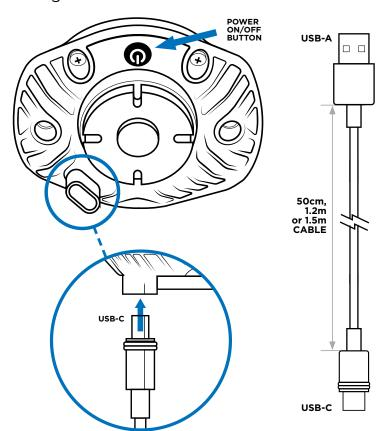


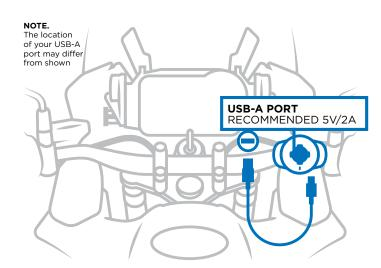
WEATHERPROOF WIRELESS CHARGER

WEATHERPROOF WIRELESS CHARACTERS Wiring Instructions









Cable fitment

USING CABLE TIES?

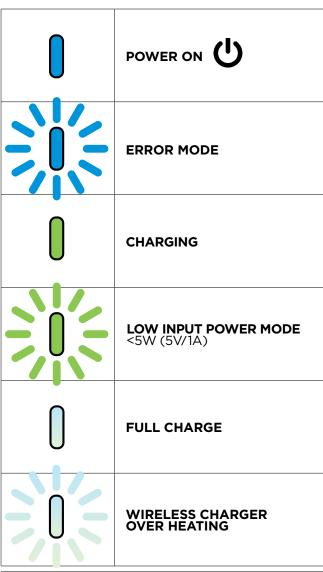
We advise against putting the cables under too much tension. Allow for a little movement, otherwise you may find the cable being pulled or bumped out of the socket whilst your bike is in motion.

CABLE CLEARANCE

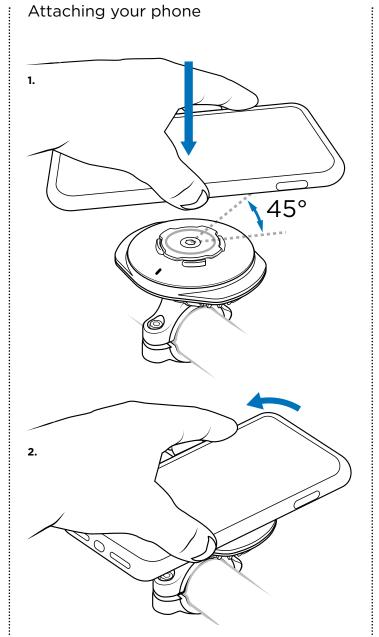
To ensure the power cable doesn't interfere with motorcycle operation (steering, breaking etc.), push the Wireless Charging Head down, then turn the handlebars.



LED states



The phone may reach 100% charge but in some instances it may take a long time for the cyan light to show.



Detaching your phone

